Awareness of Dental Trauma Management among School Teachers of Kannur, Kerala, India

Dentistry Section

DIVYA CHANDUKUTTY¹, FAIZAL C PEEDIKAYIL², CHANDRU T PREMKUMAR³, DHANESH NARASIMHAN⁴ DEEPAK JOSE⁵

ABSTRACT

Introduction: Dental trauma can overtake dental caries and periodontal disease as the most significant threat to dental health among young people. The prognosis of traumatized teeth depends on prompt and appropriate treatment. The role of school teachers in the prevention of traumatic dental injuries is a topic that has received a great deal of attention in recent years. However, studies conducted in different regions of the world have demonstrated that teachers and other lay people's knowledge about traumatic dental injuries is inadequate and their behavior does not contribute to reduce the sequelae.

Aim: The purpose of this study was to evaluate the knowledge of school teachers about dental trauma and its management in Kannur district.

Materials and Methods: The survey was conducted under the Department of Paedodontics and Preventive Dentistry; Kannur Dental College among 303 school teachers randomly selected from 16 schools. Four schools were selected from 16 schools using stratified cluster sampling technique. A cross sectional study design was used. A stratified cluster sampling method

was done to select the study subjects. The nature and purpose of the study was first explained to the teachers in local language. Following this the printed questionnaire was distributed to school teachers. The questionnaire was prepared based on the needs of the study after referring similar questionnaires used in studies conducted in different parts of the world.

Results: A statistically significant association was found between the teacher's knowledge regarding trauma and their teaching experience. Out of the total school teachers who participated in the study, 90.1% responded correctly that the teeth most frequently affected by traumatic accidents are the upper front teeth. Nearly 23.4% responded correctly regarding management of traumatic tooth fracture. Almost 46.5% had correct knowledge regarding the reimplantation of avulsed permanent teeth. Only 14.2% responded correctly to the proper storage medium for avulsed teeth.

Conclusion: It was concluded from the study that among the school teachers surveyed there was significantly very low knowledge of emergency management of dental trauma.

INTRODUCTION

Traumatic injuries to both the permanent and primary dentition and their supporting structures have been one of the most important oral health problems in children. Among the young people it has been found that dental trauma can overtake dental caries and periodontal disease as the most significant threat to dental health. Traumatic dental injuries can pose significant consequences to the health-related aspects and subsequently on children's daily life. This is because these patients are not only functionally affected, but are also psychologically and socially affected [1].

The prevalence of traumatic dental injuries to children's teeth is high [2]. It is known that majority of dental injuries is seen in children between ages of 8 and 11 years [1]. The prevalence of dental injuries is 60% out of which over 48% involve maxillary teeth [3]. Over 16% was in the school environment and 19% of the injury due to fall elsewhere [3]. Thirty percent of the children sustained injuries to the primary dentition and 20% to the permanent dentition. The general causes of injuries include falls, collision, fighting or pushing [4].

Knowledge of lay people such as child's parents and school teachers is very important since the prognosis of traumatized teeth depends on prompt and appropriate treatment [5]. Immediate care is particularly important for the avulsed permanent tooth as the prognosis stays high as long as the replantation takes place within 30 minutes after avulsion. The prognosis of the avulsed tooth depends on the viability of periodontal ligament remaining on the root surface [6].

The role of school teachers in the prevention of traumatic dental injuries is a topic that has received a great deal of attention in recent

Keywords: Tooth avulsion, Tooth fracture, Traumatic dental injuries

years [7]. Most of the studies conducted in different regions of the world have demonstrated that teachers and other lay people's knowledge about traumatic dental injuries is inadequate, so their attitude does not brought any reduction in dental trauma and its sequelae [8].

In order to contribute to establish effective strategies of education regarding traumatic dental injuries, this study was conducted. The aim of this study was to evaluate the knowledge of school teachers about dental trauma and its management in Kannur district.

MATERIALS AND METHODS

The cross sectional study was conducted in Kannur District of Kerala, India by the Department of Paedodontics and Preventive Dentistry, Kannur Dental College and included 300 school teachers from 16 schools, four schools each from four taluks of Kannur district. The schools were selected in order to represent the whole district by stratified cluster sampling technique. School teachers selected were teaching students/children aged 6-15 years. Sample size was calculated based on the key article using the formula

n=4pq/d² p=prevalence q=100-p d-allowable error based on the key article prevalence=38%q=62%d=15% of p n= $4pq/d^2=289$ (rounded off to 300) The study was conducted over a period of one month from 15th June 2014 to 15th July 2014. The nature and purpose of the study was first explained to the teachers in local language. The voluntary nature of the study was emphasized and strict confidentiality was assured. Following this, the printed questionnaire was distributed to school teachers. The questionnaire was prepared based on the needs of the study after referring similar questionnaires used in studies conducted in different parts of the world [1,3,6]. The questionnaire consisted of three major parts. Part 1 comprised of information on the personal and professional profile of the respondents, typically covering age, gender, and length of service, section in school and ultimately their level of education. Part II of the questionnaire comprised questions assessing participants' knowledge with regard to dentition and dental trauma. Part III of the questionnaire was aimed at evaluating the attitudes of the teachers towards dental trauma and their experience.

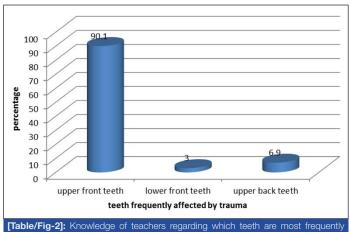
The data obtained from the study was used to investigate the effect of age, gender, and length of service, educational background and participants' teaching section on their knowledge and attitudes towards dental trauma. Statistical analysis was performed using Windows SPSS (SPSS 17 Inc., Chicago, IL, USA).

RESULTS

Out of the 303 teachers (although sample size calculated was 300, while conducting the study, an excess of three teachers was obtained) who participated in the study, 19.8% were in the age group of 20-30 years, 40.9% were in the age group of 30-40 years, 27.7% were in the age group of 40-50 years and 11.6 % were in the age group of 50 years and above [Table/Fig-1].

Out of the total school teachers who participated in the study 90.1% responded correctly that the teeth most frequently affected by traumatic accidents are the upper front teeth. A total of 3% answered that lower front teeth are most frequently traumatized and 6.9% went with the option of upper back teeth [Table/Fig-2]. A total of 48.2% had witnessed dental emergency in the school premises [Table/Fig-3]. Nearly, 23.4% responded correctly regarding

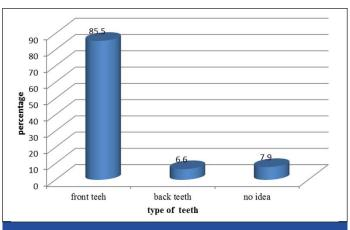
Age Group	%	
20-30	19.8	
30-40	40.9	
40-50	27.7	
50 and above	11.6	
Gender		
male	29.4	
female	70.6	
Education		
diploma	6.3	
degree	57.1	
postgraduate	30.7	
any other	5.9	
Years of Experience		
0-10	34.3	
10-20	40.3	
20-30	18.5	
>30	6.9	
Section in School		
lower primary	14.5	
upper primary	41.6	
high school	43.9	
[Table/Fig-1]: Demographic characteristics of the teachers expressed in percentage. Most of the teachers were in the age group of 30-40 years. Majority of the participants were females. A 57.1% of them graduates.		



ffected by traumatic accidents.

	Number	Percent
Number of teachers who witnessed	146	48.2
Not witnessed	157	51.8
Total	303	100.0
[Table/Fig-3]: Teachers who came premises.	e across dental emer	gency in the school

	Number	Percent
Contact parents and advise them to take the child to a clinic	224	73.9
Reassure the child and send his/her to class	2	0.7
Search for pieces of fractured teeth and take the child to dentist immediately	71	23.4
After class contact parents to explain what had happened	6	2.0
Total	303	100.0
[Table/Fig-4]: Knowledge of teachers regarding management of traumatic tooth fracture		



[Table/Fig-5]: Teacher's knowledge regarding most frequently avulsed teeth.

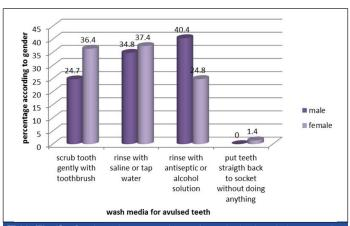
	Number	Percent
The tooth should be replaced immediately	69	22.8
There would be no use in replacing the tooth back to socket	44	14.5
It should be taken to the dentist to reimplant	141	46.5
No idea	49	16.2
Total	303	100.0
[Table/Fig-6]: Knowledge of teachers regarding the replantation of avulsed permanent teeth.		

management of traumatic tooth fracture [Table/Fig-4]. Majority of teachers (85.5%) had correct knowledge regarding the teeth most frequently avulsed [Table/Fig-5]. A total of 46.5% had correct knowledge regarding the reimplantation of avulsed permanent

	Number	Percent
It should be carried out within 30 min of the accident	139	45.9
Can be carried out within a few hours of the accident	50	16.5
Can be carried out at any time	6	2.0
Do not know	108	35.6
Total	303	100.0
[Table/Fig-7]: Knowledge of teachers regarding the urgency in replanting an avulsed tooth.		

	Number	Percent
Scrub the tooth gently with toothbrush	100	33.0
Rinse it with saline or under tap water	111	36.6
Rinse it with antiseptic or alcohol solution	89	29.4
Put the tooth straight back into socket without doing anything	3	1.0
Total	303	100.0

[Table/Fig-8]: Knowledge of teachers regarding the appropriate washing mediur



[Table/Fig-9]: Gender wise comparison of teacher's knowledge regarding appropriate washing media for avulsed tooth.

	Number	Percent
In the child's mouth	65	21.5
In a bottle of milk	43	14.2
In a bottle of normal saline	142	46.9
In a container of tap water	53	17.5
Total	303	100.0
[Table/Fig-10]: Knowledge of teachers regarding the appropriate storage medium.		

Percentage of study subjects with Study S. No Author correct knowledge regarding mansubjects agement of dental trauma 1. Mohandas U et al., 580 4.41 2. Singh M et al., 352 87 Kaur H et al., 177 3. 24.3 4 Ahluvalia P et al., 500 15.8 5 present study 303 23.4% [Table/Fig-11]: Different Indian studies on the similar topic [3,10, 32, 33]

teeth [Table/Fig-6]. A 45.9% responded correctly to the urgency in replanting avulsed teeth [Table/Fig-7]. Nearly, 29.4% had correct knowledge regarding the washing medium for avulsed teeth [Table/Fig-8,9]. Only 14.2% responded correctly to the proper storage medium for avulsed teeth [Table/Fig-10].

DISCUSSION

In the present study majority of the teachers responded that the upper front teeth are most commonly traumatized. This is because there is an increased risk of traumatic dental injuries to the upper front teeth if the patient has a pronounced overjet with protrusion in combination with inadequate lip coverage [9].

In our study there was a statistically significant association between the teachers's knowledge regarding trauma and their teaching experience. This was in accordance with the study conducted by Mesgarzadeh AH et al., and Singh M et al., [1,10]. It could be inferred that with an increase in the years of teaching experience, the knowledge regarding teeth and dental trauma also improved.

With respect to teacher's experience with dental trauma it was found that 48.25% of school teachers have experienced or witnessed dental emergency [Table/Fig-3]. Similar results were obtained in studies conducted by Feldens EG et al., Baginska J et al., but a higher response rate was observed in a similar study conducted in Nikam AP et al., [8,11,12]. Many studies have indicated that respondent's personal experience of dental trauma may exert positive effects in some aspects of trauma management [1].

It was observed in our study that the majority of teachers were aware of the immediate action to be taken if they encounter an upper front tooth fracture [Table/Fig-4]. It accounted to about 23.4% of the respondents which is in corroboration with a study conducted by Chan AW et al., [13]. The results of the present study was found be comparatively higher to the studies conducted among Jordanian school teachers by Mesgarzadeh AH et al., Al-Jundi SH et al., Caglar E et al., Sae–Lim V et al., [1,14-16]. In our study no significant association could be found between the demographic data and the knowledge of teachers in this regard.

Avulsion is more common in children as the bone is in the formation stage and is not completely mineralized and more resilient, thus any injury or trauma to tooth at this stage causes the tooth to avulse instead of getting fractured [17].

It is generally accepted that the ideal treatment for an avulsed tooth is immediate replantation [18]. Once outside the socket, the cells of the pulp and periodontium begin to deteriorate. This is due to lack of blood supply and environmental factors. Functional healing was observed in teeth re-implanted within one hour after the injury [19]. Longer the time span between avulsion and replantation, poorer is the prognosis.

In the present study regarding the knowledge and management of avulsed tooth the response rate was poor [Table/Fig-5,6]. Lower awareness was reported in study conducted by Vergotine RJ et al., in which only 12% of the academic teacher and 7% of the physical education teachers responded correctly to immediate management of avulsed tooth [20]. However, studies conducted by Mesgarzadeh AH et al., and Caglar E et al., Sae–Lim V et al., reported more awareness of 50%, 43% and 74% respectively [1,15,16].

Regarding the promptness of replantation of an avulsed tooth, most of the school teachers responded correctly that tooth should be replanted as early as possible whereas lower awareness was reported in studies conducted by Mesgarzadeh AH et al., Chan AW et al., and Al-Jundi SH et al., [Table/Fig-7] [1,13,14]. Since the ideal treatment for avulsed teeth is immediate replantation, the promptness in providing such treatment will have a direct bearing on the outcome [14].

With respect to the appropriate procedure for replanting avulsed tooth it was observed in the present study that 36.6% of the school teachers knew that a soiled avulsed tooth has to be washed under tap water [Table/Fig-8]. This result is in agreement with study conducted in Iran by Mesgarzadeh AH et al., in which the teachers' knowledge was found to be 38.1%. The response rate was much higher in study conducted by Chan AW et al., Namdev R et al., [13,21]. Whereas, response rate was much low in study conducted by AI Asfour et al., [22]. In the present study female teachers were more aware of the appropriate washing medium for soiled tooth [Table/Fig-9].

A major factor which influences the prognosis of reimplantation is that the storage medium in which the tooth is kept should have pH and osmolarity compatible for maintaining the vitality of Periodontal Ligament (PL) cells. Currently milk is considered as one of the best storage medium because of ideal physiological properties which helps in maintaining the vitality of PL cells for upto six hours. Moreover milk is easily available at the time of accident [23,24]. Storage in tap water should be the last resort because of its hypotonicity, which would lead to necrosis of PL cells [25]. While storing in saliva at the buccal vestibule may lead to infection of the periodontal membrane and the risk of swallowing in young children [26]. Hypotonic medium such as saliva and water can cause rapid cell lysis and increased inflammation on replantation [27,28]. According to Trope M, the appropriate biological medium for the storage of an avulsed tooth until replantation should keep the vitality of periodontal ligament cells, reduce inflammatory response and prevent sequelae such as ankylosis and root resorption [29]. Regarding the storage media for avulsed tooth in the present study only 14.2% of the school teachers choose milk [Table/Fig-10]. The awareness regarding storage media for avulsed tooth was low in our study which was similar to studies conducted by Mesgarzaden AH et al., and by Pithon MM et al., [1,30]. Majority of teachers in our study have opted for a bottle of normal saline or antiseptic solution as storage media for the avulsed tooth. The low awareness rate regarding the appropriate storage medium might be mainly due to the fact that teachers were not aware that maintaining the viability of periodontal ligament cells is more important than making the tooth germs free. The response rate was higher in studies conducted by Namdev R et al., and Young C et al., [21,31], whereas, it was found to be lower in studies conducted by Nikam AP et al., Chan AW et al., and Al-Asfour A et al., [12,13,22]. Awareness of dental trauma management among Indian school teachers ranged from 4 to 87% as shown in [Table/Fig-11] [3,10,32,33].

RECOMMENDATIONS

- Development of projects for educating school teachers regarding emergency management of dental trauma throughout the country.
- Dental trauma first aid component should be included in the training programme of teachers.
- Developing interaction between general dentists and school teachers so as to enable the teachers to proceed correctly in rendering the best treatment for ensuring a good prognosis for the traumatized teeth in particular and oral health in general.

LIMITATION

While the study fulfilled the desired goals, the findings are that of a regional/limited population.

CONCLUSION

Among the school teachers surveyed it was observed that there was significantly very low knowledge of emergency management of dental trauma. It has been noticed that management regarding dental trauma is not included in the teaching curriculum. So educational programs should be developed for teachers to encourage them to seek treatment immediately when a dental injury occurs to a child in school. First aid training with dental content and acquisition of dental injury information from other sources has shown to increase knowledge regarding emergency management of dental trauma.

REFERENCES

 Mesgarzadeh AH, Shahamfar M, Hefzollesan A. Evaluating knowledge and attitudes of elementary school teachers on emergency management of traumatic dental injuries: A study in an Iranian urban area. Oral Health Prev Dent. 2009;7(3):297-308.

- [2] Fux-Noy A, Sarnat H, Amir E. Knowledge of elementary school teachers in Tel-Aviv, Israel, regarding emergency care of dental injuries. Dent Traumatol. 2011;27(4):252-56.
- [3] Mohandas U, Chandan GD. Knowledge, attitude and practice in emergency management of dental injury among physical education teachers: A survey in Bangalore urban schools. J Indian Soc Pedod Prev Dent. 2009;27(4):242-48.
- [4] Marcenes W, Al Beiruti N, Tayfour D, Issa S. Epidemiology of traumatic injuries to the permanent incisors of 9-12-year-old school children in Damascus, Syria. Endod Dent Traumatol. 1999;15(3):117-23.
- [5] Hashim R. Dental trauma management awareness among primary school teachers in the Emirate of Ajman, United Arab Emirates. Eur J Paediatr Dent. 2011;12(2):99-102.
- [6] Lieger O, Graf C, El-Maaytah M, Von Arx T. Impact of educational posters on the lay knowledge of school teachers regarding emergency management of dental injuries. Dent Traumatol. 2009;25(4):406-12.
- [7] Pani SC, Hillis H, Chaballout T, Al Enazi W, Al Attar Y, Aboramadan M. Knowledge and attitude of Saudi teachers of students with attention-deficit hyperactivity disorder towards traumatic dental injuries. Dent Traumatol. 2014;30(3):222-26.
- [8] Feldens EG, Feldens CA, Kramer PF, da Silva KG, Munari CC, Brei VA. Understanding school teacher's knowledge regarding dental trauma: A basis for future interventions. Dent Traumatol. 2010;26(2):158-63.
- [9] Glendor U. Aetiology and risk factors related to traumatic dental injuries a review of the literature. Dental Traumatology. 2009;25:19–31.
- [10] Singh M, Ingle NA, Kaur N, Yadav P. Evaluation of knowledge and attitude of school teachers about emergency management of traumatic dental injury. J Int Soc Prev Community Dent. 2015;5(2):108-13.
- [11] Baginska J, Wilczynska-Borawska M. Knowledge of nurses working at schools in Bialystok, Poland, of tooth avulsion and its management. Dent Traumatol. 2012;28(4):314-19.
- [12] Nikam AP, Kathariya MD, Chopra K, Gupta A, Kathariya R. Knowledge and attitude of parents/caretakers toward management of avulsed tooth in maharashtrian population: A questionnaire method. J Int Oral Health. 2014;6(5):1-4.
- [13] Chan AW, Wong TK, Cheung GS. Lay knowledge of physical education teachers about the emergency management of dental trauma in Hong Kong. Dent Traumatol. 2001;17(2):77-85.
- [14] Al-Jundi SH, Al-Waeili H, Khairalah K. Knowledge and attitude of Jordanian school health teachers with regards to emergency management of dental trauma. Den Traumatol. 2005;21(4):183-87.
- [15] Caglar E, Ferreira LP, Kargul B. Dental trauma management knowledge among a group of teachers in two South European cities. Dent Traumatol. 2005;21(5):258-62.
- [16] Sae-Lim V, Lim LP. Dental trauma management awareness of Singapore preschool teachers. Dent Traumatol. 2001;17(2):71-76.
- [17] Singh B, Sinha N, Solanki G, Langaliya A. Knowledge and attitudes of urban and rural school teachers towards the emergency dental condition management in school students. UJMDS. 2014;02(04):29-32.
- [18] Setty JV. Knocked-out tooth: Knowledge and attitudes of primary school teachers with regard to the emergency management of avulsed permanent incisors. Journal of Dental Sciences and Research. 2009;3(3):9-16
- [19] Petrovic B, Markovic D, Peric T, Blagojevic D. Factors related to treatment and outcomes of avulsed teeth. Dent Traumatol. 2010;26(1):52-59.
- [20] Vergotine RJ, Govoni R. Public school educator's knowledge of initial management of dental trauma. Dent Traumatol. 2010;26(2):133-36.
- [21] Namdev R, Jindal A, Bhargava S, Bakshi L, Verma R, Beniwal D. Awareness of emergency management of dental trauma. Contemp Clin Dent. 2014;5(4):507-13.
- [22] Al-Asfour A, Andersson L, Al-Jame Q. School teachers' knowledge of tooth avulsion and dental first aid before and after receiving information about avulsed teeth and replantation. Dent Traumatol. 2008;24(1):43-49.
- [23] Pujita C, Nuvvula S, Shilpa G, Nirmala S, Yamini V. Informative promotional outcome on school teachers' knowledge about emergency management of dental trauma. J Conserv Dent. 2013;16(1):21–27.
- [24] Francisco SS, de Jesus Soares A, Murrer RD. Evaluation of elementary education teachers' knowledge on avulsion and tooth replantation. South Brazilian Dentistry Journal. 2015;1(12):32-40.
- [25] Blomlof L, Lindskog S, Andersson L, Hedstrom K-G, Hammarstrom L. Storage of experimentally avulsed teeth in milk prior to replantation. J Dent Res. 1983;62:912-16.
- [26] Blomlof L, Lindskog S, Hammarstrom L. Periodontal healing of exarticulated monkey teeth stored in milk or saliva. Scand J Dent Res. 1981;89(3):251-59.
- [27] Andreasen JO, Andreasen FM. Essentials of traumatic injuries to the teeth, 1st Ed. Copenhagen Willey-Blackwell Musksgaard; 1994. 113–31.
- [28] Govindarajan M, Reddy VN, Ramalingam K, Durai KS, Rao PA, Prabhu A. Prevalence of traumatic dental injuries to the anterior teeth among three to thirteenyear-old school children of Tamilnadu. Contemp Clin Dent. 2012;3(2):164-67.
- [29] Trope M. Clinical management of the avulsed tooth: Present strategies and future directions. Dent Traumatol. 2002;18:1–11.
- [30] Pithon MM, dos Santos RL, Magalhaes PHB, Coqueiro R da S. Brazilian primary school teachers' knowledge about immediate management of dental trauma. Dental Press J Orthod. 2014;19(5):110–15.
- [31] Young C, Wong KY, Cheung LK. Emergency management of dental trauma: Knowledge of Hong Kong primary and secondary school teachers. Hong Kong Med J. 2012;18(5):362-70.

Divya Chandukutty et al., Awareness of Dental Trauma Management Among School Teachers of Kannur District

- [32] Kaur H, Kaur S, Kaur H. Prehospital emergency management of avulsed permanent teeth: Knowledge and attitude of school teachers. Indian J Dent Res. 2012;23(4):556.
- [33] Ahluwalia P, Pannu P, Kalra S, Kaur A, Behl D, Gambhir RS. Assessment of knowledge and attitudes of school teach rs regarding emergency management of an avulsed permanent tooth. Saint Int Dent J. 2015;1:16-21.

PARTICULARS OF CONTRIBUTORS:

- Postgraduate Student, Department of Pediatric and Preventive Dentistry, Kannur Dental College, Anjarakandy, Kannur, Kerala, India. Professor and HOD, Department of Pediatric and Preventive Dentistry, Kannur Dental College, Anjarakandy, Kannur, Kerala, India.
- 2.
- З.
- 4.
- Reader, Department of Pediatric and Preventive Dentistry, Kannur Dental College, Anjarakandy, Kannur, Kerala, India. Senior Lecturer, Department of Pediatric and Preventive Dentistry, Kannur Dental College, Anjarakandy, Kannur, Kerala, India. Senior Lecturer, Department of Pediatric and Preventive Dentistry, Kannur Dental College, Anjarakandy, Kannur, Kerala, India. 5.

NAME, ADDRESS, E-MAIL ID OF THE CORRESPONDING AUTHOR:

Dr. Divya Chandukutty,

Postgraduate Student, Department of Pedodontics, Kannur Dental College, Anjarakandy, Kannur-670611, Kerala, India. E-mail: divyanikhil1@gmail.com

FINANCIAL OR OTHER COMPETING INTERESTS: None.

Date of Submission: Feb 05, 2016 Date of Peer Review: Jun 01, 2016 Date of Acceptance: Nov 03, 2016 Date of Publishing: Feb 01, 2017

www.jcdr.net